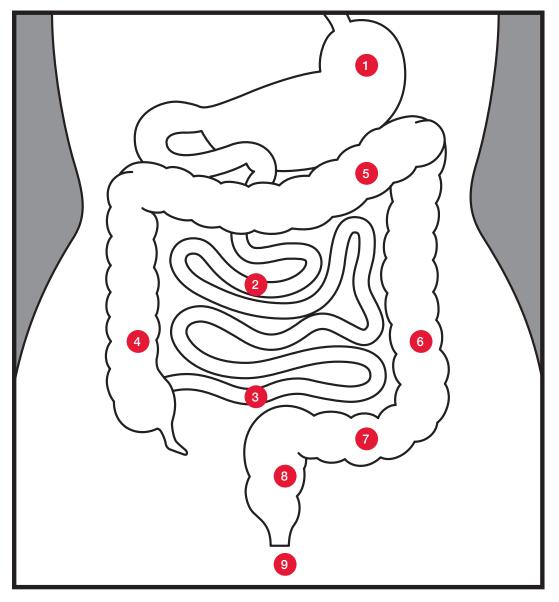
Patient Anatomy Guide

Gastrointestinal (GI) System



- 1. Stomach
- 2. Small intestine
- 3. Ileum
- 4. Ascending colon
- 5. Transverse colon
- 6. Descending colon
- 7. Sigmoid colon
- 8. Rectum
- 9. Anus

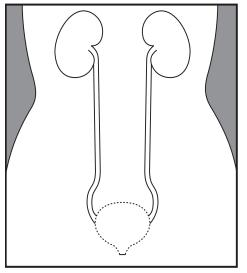
Notes:			

Patient Anatomy Guide

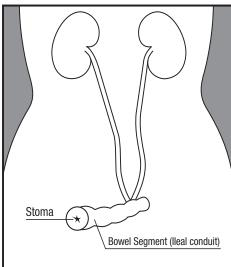
URINARY SYSTEM

2 2

BLADDER IS REMOVED



URINARY CONDUIT IS CREATED



- 1. Kidneys
- Bladder
- 2. Ureters
- 4. Urethra

1	V	0	t	е	S	

Routine follow-up with your healthcare professional is recommended.

Prior to use, be sure to read the Instructions for Use for information regarding Intended Use, Contraindications, Warnings, Precautions, and Instructions.

Hollister and the Hollister logo are trademarks of Hollister Incorporated. © 2024 Hollister Incorporated. 923072-1024

Hollister Incorporated 2000 Hollister Drive

2000 Hollister Drive Libertyville, Illinois 60048 1.800.323.4060

www.hollister.com

